



data 2015

 $19^{\text{th}} \quad \text{world's largest staffing firm}^{(1)}$

N.1 french independant

511 branches

30 000 clients

220 000 Temp. workers

Over 1 millionTemp. Assignements in 2015



TEMPORARY STAFFING & RECRUITMENT

€1.64_B



, ... στι σεινίσες

N.1 in France

Multi-services

€313m

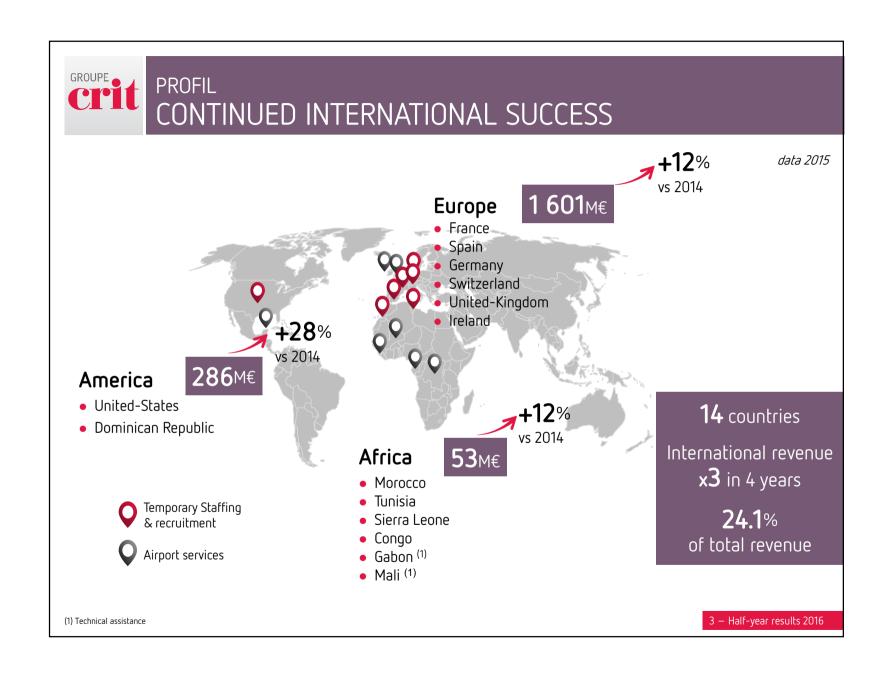
revenue

Concessions

130 airlines

360 000 aircrafts mouvements

(1) Source Staffing Industry Analysts



AN EXCELLENT FIRST-HALF OVER 1 BILLION EUROS REVENUE IN H1

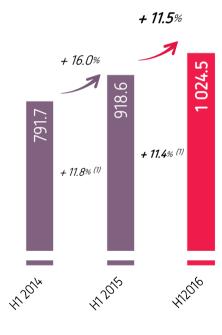
- Group revenue of 1.024.5M€ up 11.5%
- Double digit organic growth: +11.4%
- French Staffing division : organic growth up **15.1**%
- Current Operating Income up 6.2% at 45.4M€
- Net profit group share of **29.4** M€
- 388 M€ in equity



GROUP REVENUE UP 11.5% OVER 1 BILLION EUROS IN H1 2016

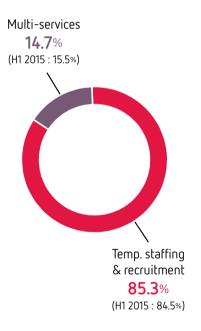
CHANGE IN H1 REVENUE

in million euros



BREAKDOWN BY DIVISION

in % of total revenue

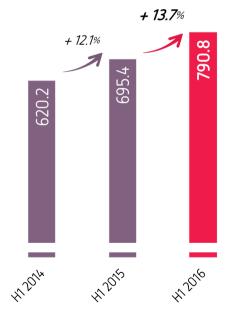


(1) ORGANIC

FRANCE: DOUBLE DIGIT ORGANIC GROWTH INTERNATIONAL: CONTINUED GROWTH

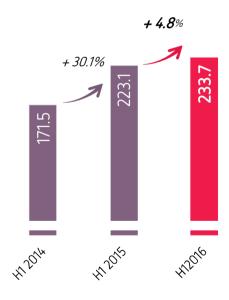
FRANCE HALF-YEAR REVENUE

In million euros



INTERNATIONAL HALF-YEAR REVENUE

In million euros



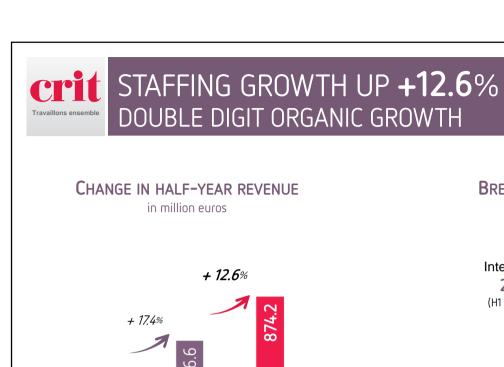




Temp. staffing & recruitment



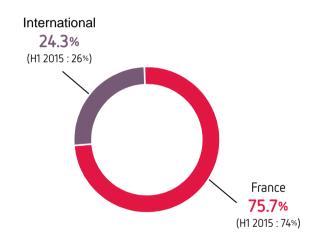
Continued outperformance International growth



+12.4% ⁽¹⁾

+12.4% ⁽¹⁾







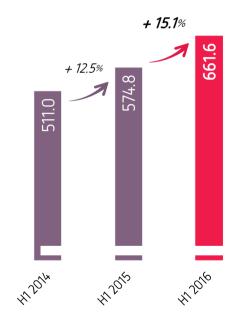
9 - Half-year results 2016

(1) ORGANIC



CHANGE IN H1 REVENUE IN FRANCE

in million euros

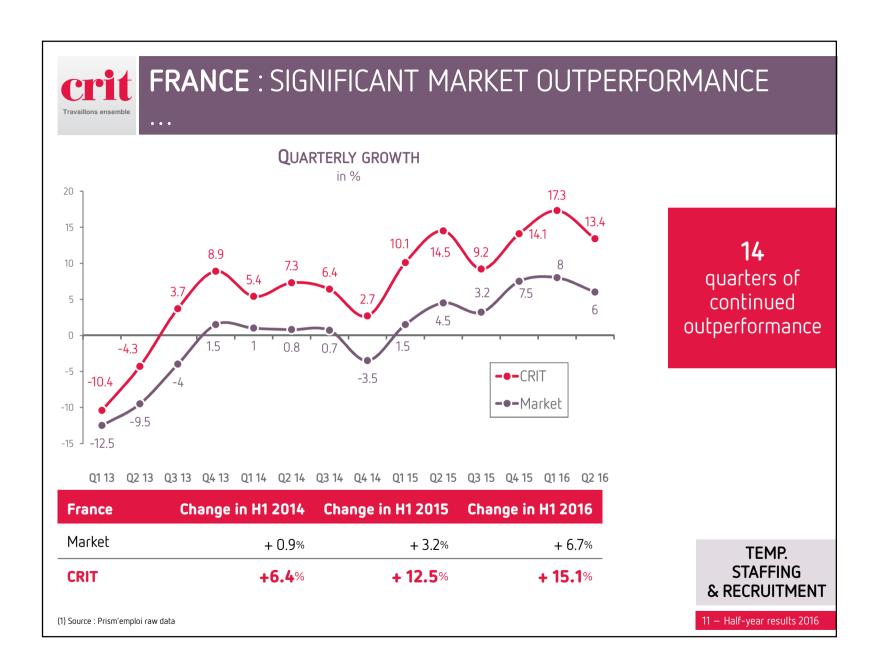


- DOUBLE DIGIT organic growth
- Two successful quarters

> Q1 2016 : **+ 17.3**%

> Q2 2016 : **+ 13.4**%

TEMP.
STAFFING
& RECRUITMENT





... AND VS MAIN ACTORS

France	Change in 2013	Change in 2014	Change in 2015	Change in H1 2016
Adecco	- 9.0%	- 2.0%	+ 2.0%	+5.0%
Manpower	- 5.8%	+ 1.2%	+ 4.3%	+ 3.7%
Randstad	- 8.0%	- 4.0%	+ 4.0%	+7.9%
CRIT ORGANIC	- 0.5%	+ 5.4%	+ 12.0%	+ 15.1%

TEMP.
STAFFING
& RECRUITMENT

Source : Companies — data published Growth rate at constant change



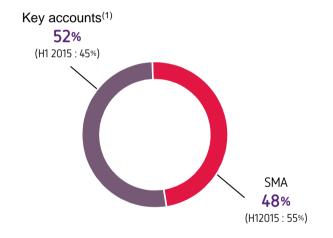
BREAKDOWN OF H1 2016 REVENUE

France

	Variation /H1 2015	% of total revenue
Industry	+ 24%	52%
Building	+ 2%	15%
Services	+ 7%	33%
TOTAL	+ 15.1%	100%

Breakdown H1 revenue by customer profil

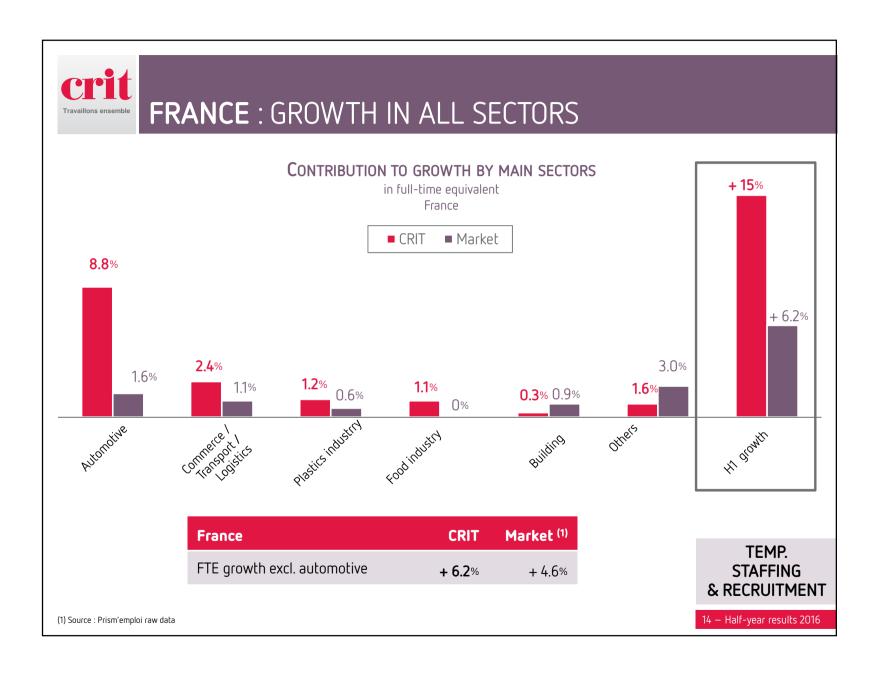
France (in % of divisional revenue)



TEMP.
STAFFING
& RECRUITMENT

13 – Half-year results 2016

(1) Key accounts> 1M€





INTERNATIONAL GROWTH

CHANGE IN H1 INTERNATIONAL REVENUE

in million euros

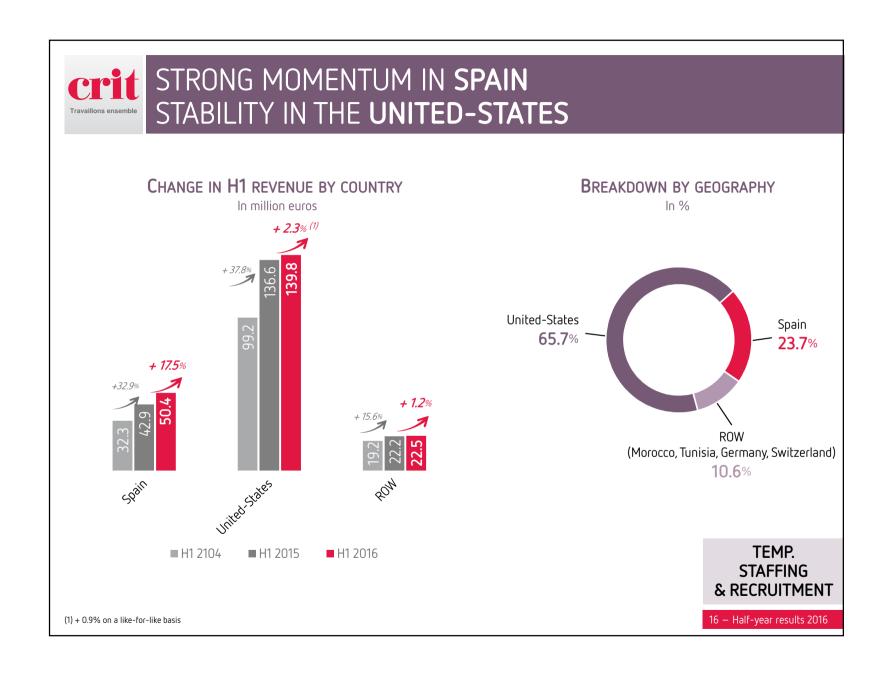


- Growth in **H1**: **+5.4**%
- Strong momentum in **Spain**
- Stability in the **United-States**

TEMP.
STAFFING
& RECRUITMENT

15 - Half-year results 2016

(1) ORGANIC



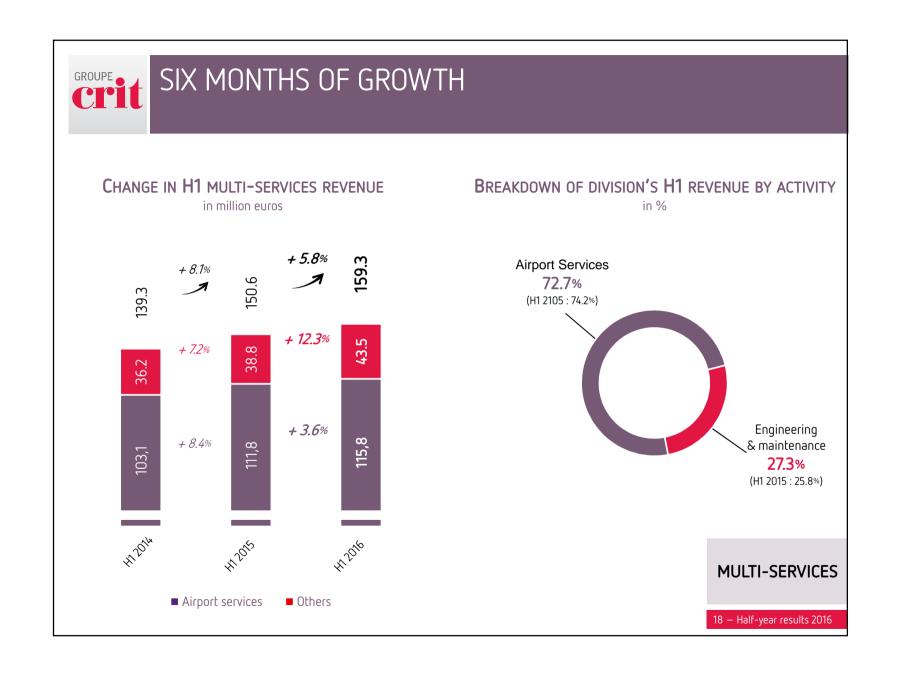




Multi-services



Six months of growth





FRENCH LEADERSHIP CONFIRMED



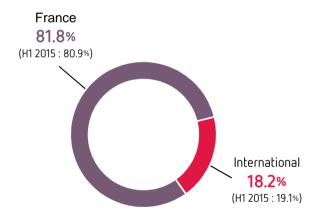
France

- > H1 Revenue up **4.7**% at **94.7**M€
 - 9 contracts signed since the beginning of the year ... of which 5 new contracts (Air Caraïbes. Rossiya (Orly). Norwegian. Small Planet (CDG3). Wizz Air (Nice)
 - full handling of +11 000 mvts/year

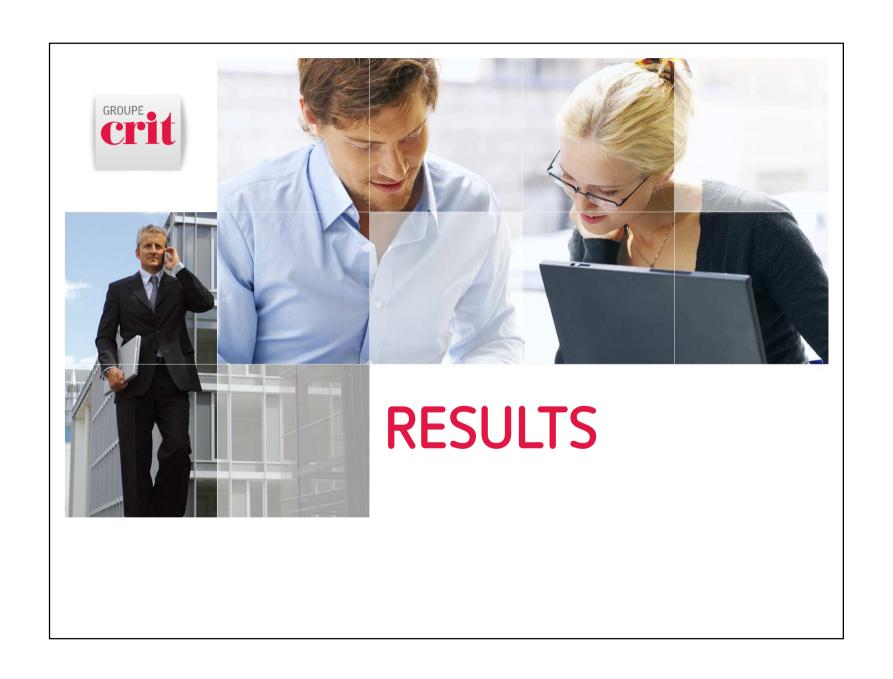
International

- > H1 revenue **-1.3**% at **21.1**M€
 - Congo: activity hit by the economic environment and the oil price decrease

Breakdown of H1 airport services revenue



AIRPORT SERVICES





CHANGE IN H1 REVENUE

in million euros

	H1 2015	H1 2016	Change H1 2015/H1 2016
Temp. Staffing & recruitment	776.6	874.2	+ 12.6%
Airport services	111.8	115.8	+ 3.6%
Other services	38.8	43.5	+ 12.3%
Inter-segment elimination	(8.6)	(9.0)	
TOTAL GROUP	918.6	1 024.5	+ 11.5%



CURRENT OPERATING INCOME BY DIVISION

	H1 2015		H1 2016	
	€ million	%	€ million	%
Temp.staffing&recruitment	37.1	4.8%	40.2	4.6 %
- France	27.5	4.8%	31.1	4.7%
- International	9.6	4.8%	9.1	4.3 %
Multi- services	5.6	3.7%	5.2	3.3 %
- Airport services	4.3	3.8%	4.3	<i>3.7</i> %
- Other	1.3	3.4%	0.9	2.1 %
TOTAL GROUP	42.7	4.7 %	45.4	4.4%



(€ million)	H1 2015	H1 2016
REVENUE	918.6	1 024.5
Operating expenses	(867.3)	(969.9)
Depreciation and provisions	(8.6)	(9.2)
CURRENT OPERATING INCOME COl/revenue	42.7 4.7%	45.4 4.4%
Other expenses	0.1	(3.2)
OPERATING INCOME	42.8	42.2
Share of profit in associates	1.2	(0.2)
Financial results	5.9 (1)	(0.2)(2)
EARNING BEFORE TAX	49.9	41.9
Income tax	(15.4)	(12.3)
NET INCOME	34.5	29.6
NET INCOME (GROUP SHARE)	33.0	29.4

⁽¹⁾ o/w €6.5m in foreign exchange gain(2) o/w €1.5m in foreign exchange loss



(€ million)	06/30/2015	06/30/2016
Fixed assets	383.1	436.2
Current assets	431.4	470.3
Treasury	73.4	84.8
ASSETS	887.9	991.3
Shareholder's quity	324.1	388.0
Provisions	29.3	37.7
Financial debts	145.4	142.6
Current liabilities	389.1	423.0
LIABILITIES	887.9	991.3

12/31/2015
415.8
394.9
159.7
970.4
367.2
31.7
177.1
394.4
970.4



(€ million)	06/30/2015	06/30/2016
Borrowings, non current portion	75.5	84.8
Borrowings, current portion	49.6	33.2
Gross financial debt	125.1	118.0
Cash and cash equivalents	(73.4)	84.8
Overdrafts	20.3	24.6
Net cash	(53.1)	(60.2)
NET FINANCIAL DEBT	72.0	57.8
CICE	(86.8)	(129.5)
NET FINANCIAL DEBT (CICE DEDUCTED)	(14.8)	(71.7)

12/31/2015		
85.4		
48.9		
134.3		
(159.7)		
42.8		
(116.9)		
17.5		
(110.7)		
(93.2)		



CASH FLOW STATEMENT

(€ million)	H1 2015	H1 2016
Net result including minority interests	34.5	29.6
Restatement of non cash item	(19.7)	(6.3)
Cost of financial debt	1.5	0.4
Income tax	15.4	12.3
CASH FLOW BEFORE COST OF NET DEBT AND INCOME TAX	31.7	36.0
Change in working capital	(15.6)	(38.3)
Taxes paid	(14.2)	(22.2)
CASH FLOW FROM OPERATIONS	1.9	(24.5)
Cash flow from investing activities	(17.6)	(10.4)
Cash flow from financial activities	6.3	(21.8)
CHANGE IN CASH	(9.4)	(56.7)



OUTLOOK

TEMP.STAFFING & RECRUITMENT

• France: improving market. continued outperformance International: pursuing the development's strategy

MULTI-SERVICES • Airport services : consolidation of operational performance



Crit HEADING TOWARDS € 2 BILLION REVENUE IN 2016

• France : improving market . continued outperformance

> Market Temp. employees July 2016: + 4.6% (source Prism'emploi/Credoc)

> CRIT Temp. employees July 2016: + 12.2%

• Spain: sustained growth

> H2 to be sustained by spanish economic growth

> Spain GDP 2016 annual growth forescast: +2.9%(source ine)

- United-states: economic slowdown and tightening labour market conditions
 - > GDP 2016: low GDP growth rates in H1 (+0.8%) and H2 (+1.1%) (second estimate of the US Commerce Department).
 - > Deficit of available workforce (tense recruiting situation in IT and control Quality)...

Objective 2016:

Organic growth above the market

Pursuing the external growth's strategy

TEMP.
STAFFING
& RECRUITMENT



AIRPORT SERVICES: A YEAR DEDICATED TO OPERATIONAL PERFORMANCES



- Consolidation of operating performances
- Growth driven by Airport services in France

July 2016: limited impact of strikes and terrorist attacks

- > Roissy and Orly: stability in airlines traffic (-0.4% in aircrafts movements *)
- > H2 on line with objective
- > Preparation of the 2018 call for tender concerning the renewal of the handling licences for Roissy and Orly

Objective 2016:

consolidation of operational performances after two years of strong improvement

* Source ADP

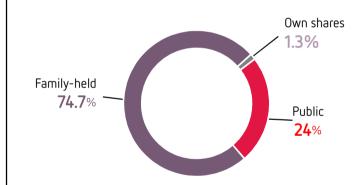
AIRPORT SERVICES



SHARE CHARACTERISTICS

DISTRIBUTION OF CAPITAL

at 02/29/2016



CHANGE IN MARKET PRICE OVER 1 YEAR



Code ISIN	FR0000036675
Market segment	Euronext B
Number of shares	11 250 000
Average number of shares per day since January 1st 2016	5 767
Share price at 09/09/2016	60.10€
Capitalisation	676.1 M€
Share price since January 1st 2016	+6.28%
Share price since 1 year	+21.16%
Share price since 2 years	+ 27.54%

30 - Half-year results 2016

Source : six Telekurs