



19<sup>th</sup> world's largest staffing firm<sup>(1)</sup>

N.1 french indépendant

**528** branches

**+30** 000 clients

**+230 000** temp. workers

over 1.2 million temp. Assignments in 2016



TEMPORARY STAFFING & RECRUITMENT

**€1.83**b

revenue



AIRPORT SERVICES

N.1 in France

125 airlines

+380 000 aircrafts movements

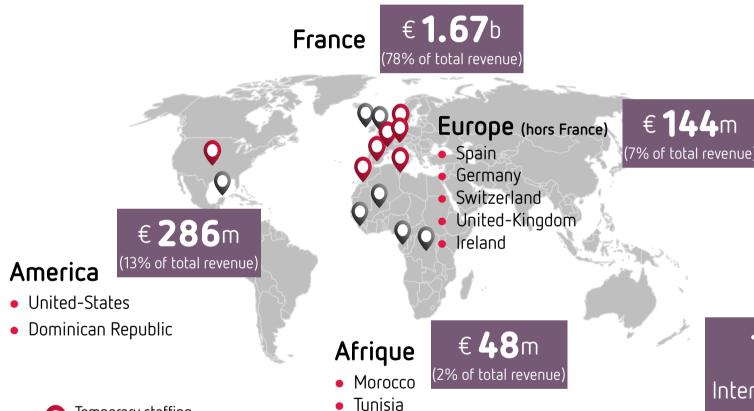
MULTI- SERVICES

€335m
revenue

GROUP CRIT: € 2.14b Revenue



## **PROFIL (FY 16)**STRONG POSITIONS IN FRANCE. SIGNIFICANT INTERNATIONAL DEVELOPMENT



Sierra Leone

Congo

Mali (1)

14 countries
International revenue
x3 in 5 years
22%
of total revenue

Temporary staffing

& recruitment

Airport services



### AN EXCELLENT FIRST-HALF

- Group revenue of € 1 174.7m up 14.7%
  - ✓ Staffing & recruitment up 13.0%
  - ✓ Multi-services up 23.7%
- Ebitda up 17% at €60.3m
- Net profit group share of €32.2m
- **€462.7**m in equity



TEMP. STAFFING & RECRUITMENT

- France: double digit organic growth
- International: strong growth

MULTI-SERVICES

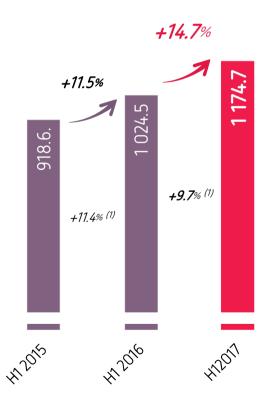
Growth boosted by airport services



### GROUP GROWTH UP 14.7% IN H1

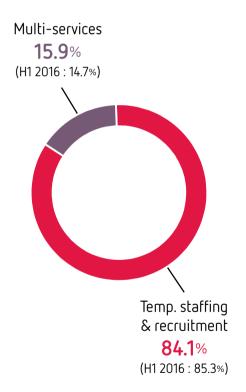
### CHANGE IN H1 REVENUE

in million euros



### **BREAKDOWN BY DIVISION**

in % of total revenue





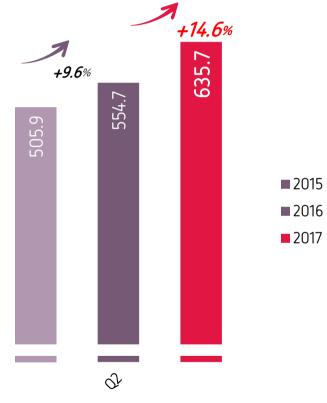
## TWO QUARTERS OF STRONG GROWTH GROWTH MOMENTUM CONFIRMED OVER THE MONTHS

### CHANGE IN QUARTERLY REVENUE

in million euros



Growth a constant perimeter and exchange rate
+9.4 %

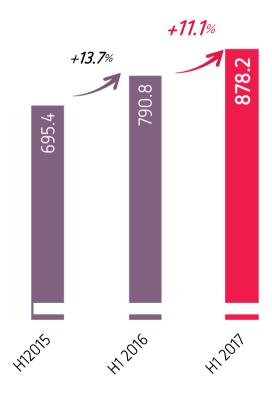


Growth a constant perimeter and exchange rate
+9.9 %

## FRANCE: DOUBLE DIGIT ORGANIC GROWTH INTERNATIONAL: STRONG GROWTH

### CHANGE IN H1 REVENUE IN FRANCE

in million euros



Growth a constant perimeter and exchange rate +11.1%

#### CHANGE IN H1 INTERNATIONAL REVENUE

in million euros



Growth a constant perimeter and exchange rate

+4.9 %





Temp. staffing & recruitment



Double digit organic growth in France International strong growth



### STAFFING GROWTH UP 13%



### CHANGE IN H1 REVENUE

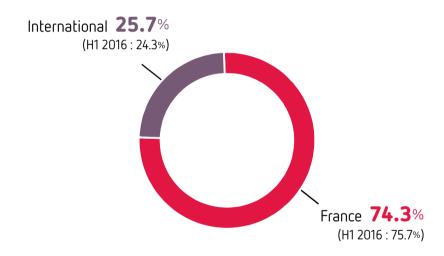
in million euros



Growth a constant perimeter and exchange rate +9.7%

### **BREAKDOWN FRANCE / INTERNATIONAL**

in %



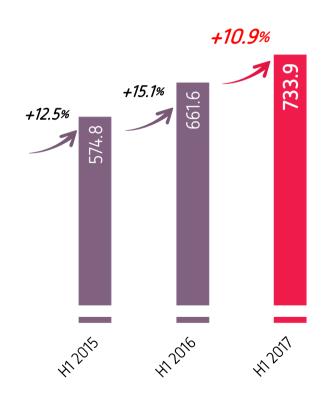


## **STAFFING FRANCE**: DOUBLE DIGIT ORGANIC GROWTH



### CHANGE IN HALF-YEAR REVENUE IN FRANCE

in million euros



- 100% organic growth
- Two successful quarters

> Q1 20<u>17</u>: **+11.3**%

> Q2 2017: **+10.6**%



## **FRANCE**: GROWTH IN LINE WITH THE MARKET DYNAMICS AND MAIN ACTORS



### In line with the market dynamics...

France	Change in 2014	Change in 2015	Change in 2016	Change in H1 2017
Market	-0.3%	+4.3%	+6.8%	<b>+11,0</b> % <sup>(1)</sup>
CRIT	+5.4%	+12.0%	+14.1%	+10.9%

### and main actors...

France	Change in 2014	Change in 2015	Change in 2016	Change in H1 2017
Adecco	-2.0%	+2.0%	+5.0%	+ 8.0%
Manpower	+1.2%	+4.3%	+4.0%	+10.2%
Randstad	-4.0%	+4.0%	+7.0%	+11.0%



## **FRANCE**: GROWTH DRIVEN BY SERVICES AND BUILDING



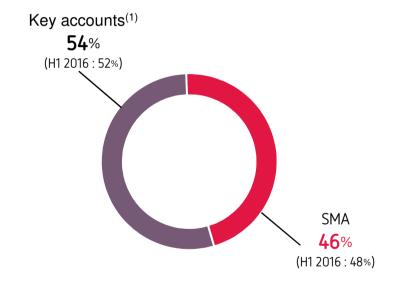
### Breakdown of H1 revenue

France

	change/H1 2016	change/H1 2017	% of total revenue
Industry	+24%	+6%	49%
Building	+2%	+15%	16%
Services	+7%	+17%	35%
TOTAL	+15.1%	+10.9%	100%

### Breakdown of H1 revenue by customer profil

France (in % of divisional revenue)





### **INTERNATIONAL** STRONG GROWTH



### CHANGE IN H1 INTERNATIONAL REVENUE

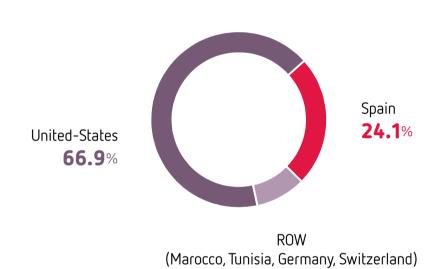
In million euros

#### +19.3% +5.4% 17.0° 17.0° 17.0° 17.0° 17.0° 17.0° 17.0° 17.0° 17.0° 17.0° 17.0° 17.0° 17.0° 17.0° 17.0° 17.0° 17.0° 17.0° 17.0° 17.0° 17.0° 17.0° 17.0° 17.0° 17.0° 17.0° 17.0° 17.0° 17.0° 17.0° 17.0° 17.0° 17.0° 17.0° 17.0° 17.0° 17.0° 17.0° 17.0° 17.0° 17.0° 17.0° 17.0° 17.0° 17.0° 17.0° 17.0° 17.0° 17.0° 17.0° 17.0° 17.0° 17.0° 17.0° 17.0° 17.0° 17.0° 17.0° 17.0° 17.0° 17.0° 17.0° 17.0° 17.0° 17.0° 17.0° 17.0° 17.0° 17.0° 17.0° 17.0° 17.0° 17.0° 17.0° 17.0° 17.0° 17.0° 17.0° 17.0° 17.0° 17.0° 17.0° 17.0° 17.0° 17.0° 17.0° 17.0° 17.0° 17.0° 17.0° 17.0° 17.0° 17.0° 17.0° 17.0° 17.0° 17.0° 17.0° 17.0° 17.0° 17.0° 17.0° 17.0° 17.0° 17.0° 17.0° 17.0° 17.0° 17.0° 17.0° 17.0° 17.0° 17.0° 17.0° 17.0° 17.0° 17.0° 17.0° 17.0° 17.0° 17.0° 17.0° 17.0° 17.0° 17.0° 17.0° 17.0° 17.0° 17.0° 17.0° 17.0° 17.0° 17.0° 17.0° 17.0° 17.0° 17.0° 17.0° 17.0° 17.0° 17.0° 17.0° 17.0° 17.0° 17.0° 17.0° 17.0° 17.0° 17.0° 17.0° 17.0° 17.0° 17.0° 17.0° 17.0° 17.0° 17.0° 17.0° 17.0° 17.0° 17.0° 17.0° 17.0° 17.0° 17.0° 17.0° 17.0° 17.0° 17.0° 17.0° 17.0° 17.0° 17.0° 17.0° 17.0° 17.0° 17.0° 17.0° 17.0° 17.0° 17.0° 17.0° 17.0° 17.0° 17.0° 17.0° 17.0° 17.0° 17.0° 17.0° 17.0° 17.0° 17.0° 17.0° 17.0° 17.0° 17.0° 17.0° 17.0° 17.0° 17.0° 17.0° 17.0° 17.0° 17.0° 17.0° 17.0° 17.0° 17.0° 17.0° 17.0° 17.0° 17.0° 17.0° 17.0° 17.0° 17.0° 17.0° 17.0° 17.0° 17.0° 17.0° 17.0° 17.0° 17.0° 17.0° 17.0° 17.0° 17.0° 17.0° 17.0° 17.0° 17.0° 17.0° 17.0° 17.0° 17.0° 17.0° 17.0° 17.0° 17.0° 17.0° 17.0° 17.0° 17.0° 17.0° 17.0° 17.0° 17.0° 17.0° 17.0° 17.0° 17.0° 17.0° 17.0° 17.0° 17.0° 17.0° 17.0° 17.0° 17.0° 17.0° 17.0° 17.0° 17.0° 17.0° 17.0° 17.0° 17.0° 17.0° 17.0° 17.0° 17.0° 17.0° 17.0° 17.0° 17.0° 17.0° 17.0° 17.0° 17.0° 17.0° 17.0° 17.0° 17.0° 17.0° 17.0° 17.0° 17.0° 17.0° 17.0° 17.0° 17.0° 17.0° 17.0° 17.0° 17.0° 17.0° 17.0° 17.0° 17.0° 17.0° 17.0° 17.0° 17.0° 17.0° 17.0° 17.0° 17.0° 17.0° 17.0° 17.0° 17.0° 17.0° 17.0° 17.0° 17.0° 17.0° 17.0° 17.0° 17.0° 17.0° 17.0° 17.0° 17.0° 17.0° 17.0° 17.0° 17.0° 17.0° 17.0° 17.0° 17.0° 17.0° 17.0° 17.0° 17.0° 17.0° 17.0°

Growth a constant perimeter and exchange rate +5.9%

### **BREAKDOWN BY GEOGRAPHY**

in %



### TEMP. STAFFING & RECRUITMENT

9.0%



## **SPAIN**: CONTINUED GROWTH MOMENTUM STRONG GROWTH IN **USA**



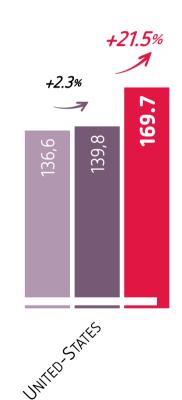
#### CHANGE IN H1 INTERNATIONAL REVENUE BY COUNTRY

In million euros

H1 2015H1 2016H1 2017



100% organic growth



Growth a constant perimeter and exchange rate +1.0%



### UNITED-STATES: UP +21.5%



### GROWTH UP 21.5% IN H1

#### DRIVEN BY THE TWO LATEST ACQUISITIONS...

- **TeamSoft** (integrated in Nov. 2016) specialised in the delegation and the highly qualified IT jobs recruitments
  - Strenghthens the positions in the IT staffing market
  - Portfolio of medium and long term contracts
  - In 4 states: Wisconsin, Indiana, Texas, New Jersey
- > Over \$28M revenue in 2016
- EHD Technologies (integrated in Feb. 2017)
   Specialised in quality inspection and assurance services to customers
   Strong expertise in qualified jobs recruitment and delegation
  - In 4 states: Tennessee, Alabama, South Carolina, Missouri
- > Over \$ **31**M revenue in 2016

#### ... AND BACK TO ORGANIC GROWTH

> Organic growth up 2.8% in Q2





### Multi-services



Strong growth in H1



### CHANGE IN H1 MULTI-SERVICES REVENUE

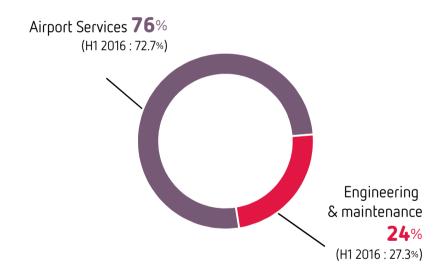
in million euros

Breakdown of division's H1 revenue by activity in %



Growth a constant perimeter and exchange rate

+9.1%



**MULTI-SERVICES** 

18 – Half-year results 2017



### AIRPORT SERVICES: UP 29%



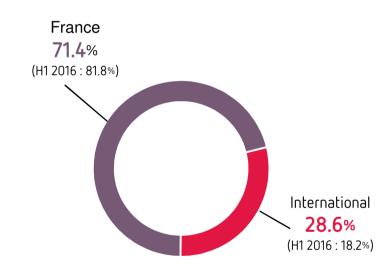
### CHANGE IN H1 AIRPORT SERVICES REVENUE

in million euros



Growth a constant perimeter and exchange rate +9.4%

### Breakdown of H1 airport services revenue in %



## **AIRPORT SERVICES:** ORGANIC GROWTH BOOSTED BY FRENCH ACTIVITIES



#### FRENCH LEADERSHIP REINFORCED

- Strong organic growth up 12.7% at 106.7M€ (71.4% of Airport services revenue)
- > Handling licences reconfirmed at Roissy and Orly
- > 8 contracts signed since January 1st 2017
- ... of which 4 new contracts
  - Orly West 1st april 2017 : signing of an important contract with Air France (ramp assistance, airplanes loading/unloading services)
    - + de 35 000 mvts/year
  - CDG Roissy (Swiss. Aegan); Nice Côte d'Azur (Hop)



## INTERNATIONAL: REVENUE X2 INTEGRATION OF COBALT GROUND SOLUTIONS



#### AIRPORT INTERNATIONAL: A DOUBLING IN ACTIVITY

- H1 revenue x2 at €42.8m
- > Jan. 1<sup>st</sup> 2017 : Integration of **Cobalt Ground Solutions**. n°3 in ground handling services at London Heathrow airport
  - > Full handling (passengers check-in, ticketing, baggage, ramp handling, traffic,...) on terminals 3 and 4
  - > to **13** major international airlines: Air France/KLM. KLM CityHopper. Aeromexico. China Southern. Delta Airlines. Etihad Airways. Japan Airlines. Jet Airways. Kenya Airways. Korean Airlines. Virgin Atlantic
  - > more than 40 000 mvts /year
  - > **€22.7** m revenue in H1 2017
- > 4 new contracts abroad:
  - Qatar Airways, Norwegian (Ireland); KLM (London City Airport, Sierra Leone)



**RESULTS** 



### CHANGE IN H1 REVENUE

in million euros

	H1 2016	H1 2017	Variation H1 2016/H12017
Temp. staffing & recruitment	874.2	987.6	+13.0%
Airport services	115.8	149.5	+29.1%
other services	43.5	47.1	+ 8.2%
Inter-segment elimination	(9.0)	(9.5)	
TOTAL GROUP	1 024.5	1 174.7	<b>+14.7</b> %



### EBITDA (1) BY DIVISION

	H1 2016		H1 2017	
	€ million	%	€ million	%
Temp. staffing & recruitment	41.1	4.7%	47.5	4.8%
- France	31.6	4.8%	37.3	5.1%
- International	9.5	4.5%	10.2	4.0%
Multi-services	10.3	6.5%	12.8	6.5%
- Airport services	8.4	7.3%	10.8	7.2%
- Other	1.9	4.3%	2.0	4.2%
TOTAL GROUP	51.4	5.0%	60.3	5.1%

<sup>(1)</sup> Current operating income before depreciation and amortization



(€ million)	H1 2016	H1 2017
REVENUE	1 024.5	1 174.7
Operating expenses	(969.9)	(1 111.1)
Provisions	(3.2)	(3.3)
EBITDA  EBITDA/revenue	<b>51.4</b> <i>5.0%</i>	<b>60.3</b> <i>5.1</i> %
Depreciation	(9.2)	(11.2)
CURRENT OPERATING INCOME  COl/revenue	<b>42.2</b> 4.1%	<b>49.1</b> 4.2%
Other expenses	-	(3.2)
OPERATING INCOME	42.2	49.1
Share of profit in associates	(0.2)	(0.5)
Financial results	(0.1)	(4.3) <sup>(1)</sup>
EARNING BEFORE TAX	41.9	44,3
Income tax	(12.3)	(12.5)
NET INCOME	29.6	31.8
NET INCOME (GROUP SHARE)	29.4	32.2

<sup>(1)</sup> o/w 6.6M€ in foreign exchange loss



(€ million)	06/30/2016	06/30/2017
Fixed assets	436.2	521.9
Current assets	470.3	534.5
Treasury	84.8	76.3
ASSETS	991.3	1 132.7
Shareholder's equity	388.0	462.7
Provisions	37.7	39.5
Financial debts	142.6	145.9
Current liabilities	423.0	484.6
LIABILITIES	991.3	1 132.7

12/31/2016
487.6
472.6
107.1
1 067.3
435.6
39.0
153.4
439.3
1 067.3



# CIPIT NET FINANCIAL DEBT

(€ million)	06/30/2016	06/30/2017	12/31/2016
Borrowings, non current portion	84.8	93.3	96.1
Borrowings, current portion	33.2	35.3	34.2
S/T GROSS FINANCIAL DEBT	118.0	128.6	130.3
Cash and cash equivalents	84.8	76.3	107.1
Overdrafts	24.6	17.3	23.1
S/T NET CASH	(60.2)	(59.0)	(83.9)
NET FINANCIAL DEBT	57.8	69.6	46.3
CICE	(129.5)	(187.5)	(155.3)
NET FINANCIAL DEBT (CICE DEDUCED)	(71.7)	(117.9)	(109.0)



# CASH FLOW STATEMENT

(€ million)	H1 2016	H1 2017
Net results including minority interests	29.6	31.8
Restatement of non cash item	(6.3)	(10.6)
Cost of financial debt	0.4	1.1
Income tax	12.3	12.5
CASH FLOW BEFORE COST OF NET DEBT AND INCOME TAX	36.0	34.8
Change in working capital	(38.3)	(17.4)
Taxes paid	(22.2)	(16.6)
CASH FLOW FROM OPERATIONS	(24.5)	0.8
Cash flow from investing activities	(2.5)	(16.4)
Cash flow from financial activities	(29.7)	(9.3)
CHANGE IN CASH	(56.7)	(24.9)



## OUTLOOK

TEMP.
STAFFING &
RECRUITMENT

• Favorable outlook

MULTI-SERVICES • Airport services : good trends in France extension of positions abroad



### FAVORABLE OUTLOOK IN FRANCE...

#### **FRANCE**

- A favorable economic and structural environment.
  - > GDP 2017 revised upward: +1.5% (1) vs +1.1% in 2016; better business and investment climates
  - > New labour law: possibility for professional branches to allow for more flexible access to fixed-term and temp. contracts (duration of contracts, renewal, waiting period)
  - > CICE extended until to the end of 2018
- Good market trend
  - > CRIT temp. employees in July: **up 9.7**% (market <sup>(2)</sup> up 9.5%)

- (1) source FMI July 2017
- (2) Source Prism'emploi/credoc



### ... AND ABROAD

### SPAIN

- > Activity shoul remain boosted by the economic environment
- > GDP 2017 growth revised upward to **+3.1**% vs 2.6% <sup>(1)</sup>
- > Staffing market forecast up **8**% to **10**% (source Asempleo)

### UNITED-STATES

- > GDP 2017 growth revised downwards to +2.1% vs 2.5% (1)
- > Full year integration of lastest acquisitions TeamSoft and EHD Technologies

- (1) source FMI juillet 2017
- (2) Source Prism'emploi



## **AIRPORT SERVICES**: GOOD TRENDS IN FRANCE. EXTENSION OF INTERNATIONAL POSITIONS



#### FRANCE: A WELL-ORIENTATED SECOND HALF

- > Airlines traffic stable in July 2017: -0.2% (1) (aircrafts movements in Roissy and Orly)
- > Ramp-up of the new AIR France contract in Orly West

#### **INTERNATIONAL: AN IMPORTANT STEP**

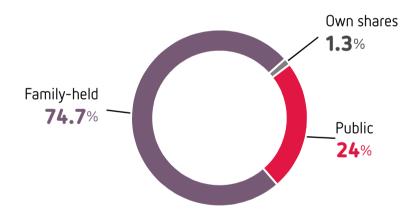
- > N.3 in ground handling services at London Heathrow, 1st airport in Europe
  - Integration of Cobalt Ground Solutions
- New position in USA
  - opening of a stopover at Boston airport: assistance to Air France
    - Boston Logan international Airport :
      - Over 36 millions passengers in 2016
      - 。 60 airlines
      - over 391 000 aircrafts movements

	H1 2016 <sup>(1)</sup>		H1 2	H1 2017	
	€m	% of revenue	€m	% of revenue	
Temp. Staffing & recruitment	37.0	4.2%	43.0	4.4%	
- France	31.1	4.7%	36.8	5.0%	
- International	5.9	2.8%	6.2	2.4%	
Multi- services	5.2	3.3%	6.1	3.1%	
- Airport services	4.3	3.7%	5.5	3.7%	
- Others	0.9	2.1%	0.6	1.3%	
TOTAL GROUP	42.2	4.1%	49.1	4.2%	



### SHARE CHARACTERISTICS

### DISTRIBUTION OF CAPITAL at 02/28/2017



### CHANGE IN MARKET PRICE OVER 1 YEAR



Code ISIN	FR0000036675
Market segment	Euronext B
Number of shares	11 250 000
Average number of shares per day since January 1st 2017	3 261
Share price at 09/08/2017	86,88€
Capitalisation	977,4м€
Share price since January 1st 2017	+27,21%
Share price since 1 year	+42,69%
Share price since 3 years	+81,53%

Source : ABC Bourse 34 — Half-year results 2017